
Bronwyn Hegarty


Matt Thompson <no-reply@evernote.com> From:

Friday, 27 February 2015 1:34 p.m. Sent:

Bronwyn Hegarty To: Matt Thompson Cc: Subject: Sam Paris, Cladding




Cavity battens were installed over the top of each stud to provide a drainage and ventilation to the outside of the house.
2



Cavity closer at the bottom



Corne install.	r soakers are put ove	er the exterior corner of the	e weatherboards to	o protect the end s fro	m damage and make	them quicker to
			6			



Window tape installed




Holding a stores rod



Installing the wrap



Corner box and scribers installed





When cutting the weatherboards, PPE we had to use was muffs	, glasses and a dust mask.	The saw had a vacuum	attached to it to
collect most of the dust.			

Evernote helps you remember everything and get organized effortlessly. **Download Evernote**.